Romania

Human Capital Index Rank 67 out of 157

THE HUMAN CAPITAL INDEX (HCI) AND ITS COMPONENTS

The HCI measures the amount of human capital that a child born today can expect to attain by age 18. It conveys the productivity of the next generation of workers compared to a benchmark of complete education and full health. It is constructed for 157 countries.

It is made up of five indicators: the probability of survival to age five, a child's expected years of schooling, harmonized test scores as a measure of quality of learning, adult survival rate (fraction of 15-year olds that will survive to age 60), and the proportion of children who are not stunted.

Globally, 56 percent of all children born today will grow up to be, at best, half as productive as they could be; and 92 percent will grow up to be, at best, 75 percent as productive as they could be.

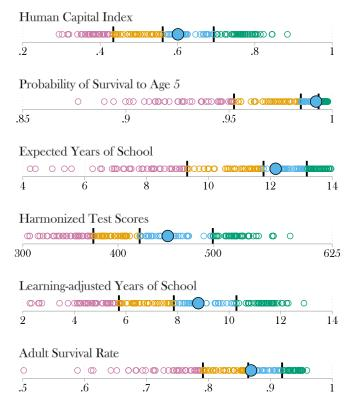
WHAT IS THE STATE OF HUMAN CAPITAL IN ROMANIA?

- Human Capital Index. A child born in Romania today will be 60 percent as productive when she grows up as she could be if she enjoyed complete education and full health.
- Probability of Survival to Age 5. 99 out of 100 children born in Romania survive to age 5.
- Expected Years of School. In Romania, a child who starts school at age 4 can expect to complete 12.2 years of school by her 18th birthday.
- Harmonized Test Scores. Students in Romania score 452 on a scale where 625 represents advanced attainment and 300 represents minimum attainment.
- Learning-adjusted Years of School. Factoring in what children actually learn, expected years of school is only 8.8 years.
- Adult Survival Rate. Across Romania, 87 percent of 15-year olds will survive until age 60. This statistic is a proxy for the range of fatal and non-fatal health outcomes that a child born today would experience as an adult under current conditions.
- Healthy Growth (Not Stunted Rate). Data on stunting are not available for Romania.

ARE THERE GENDER DIFFERENCES IN HCI?

In Romania, the HCI for girls is higher than for boys. Table 1 shows gender disaggregation for each of the HCI components.

Figure 1. HCI and Components







Note:

- Large circle represents Romania
- Small circles represent other countries
- Thick, vertical lines and color of circles reflect quartiles of the distribution

Table 1. HCI by Gender

Component	Boys	Girls	Overall
HCI	0.58	0.63	0.6
Survival to Age 5	0.99	0.99	0.99
Expected Years of School	12.1	12.2	12.2
Harmonized Test Scores	448	456	452
Learning-adjusted Years of School	8.7	8.9	8.8
Adult Survival Rate	0.82	0.92	0.87
Not Stunted Rate	-	-	-

Note:

- When shown, hyphen denotes data are unavailable
- All values are rounded
- The gender-disaggregated HCI is calculated using only adult survival rates if gender-disaggregated stunting data is not available

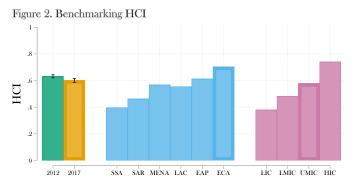


Figure 3. Learning Gap

- Unless specified all data are for 2017
- The uncertainty intervals (black vertical lines) reflect uncertainty in the measurement of components of the Index

15 10

HOW MUCH ARE CHILDREN ACTUALLY LEARNING IN SCHOOL?

Between 2012 and 2017, the HCI value for Romania decreased

In 2017, Romania's HCI is lower than the average for its region but

HOW DOES ROMANIA COMPARE?

higher than the average for its income group.

from 0.63 to 0.60 (Figure 2).

Children in Romania can expect to complete 12.2 years of preprimary, primary and secondary school by age 18. However, when years of schooling are adjusted for quality of learning, this is only equivalent to 8.8 years: a learning gap of 3.4 years (Figure 3).

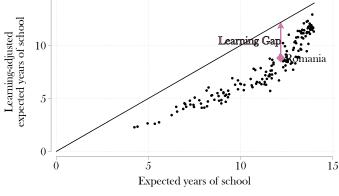
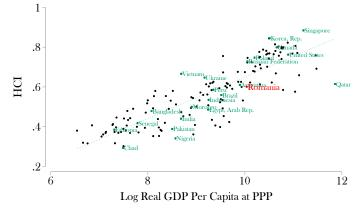


Figure 4. Human Capital Index vs GDP Per Capita



IS ROMANIA'S HCI IN LINE WITH WHAT IS PREDICTED FOR ITS INCOME LEVEL?

In 2017, the HCI for Romania is lower than what would be predicted for its income level (Figure 4).

THE HUMAN CAPITAL PROJECT

The Human Capital Project seeks to raise awareness and increase demand for interventions to build human capital. It aims to accelerate better and more investments in people. The Project has three elements (i) the Human Capital Index, (ii) a program to strengthen research and measurement on human capital; and (iii) support to countries to accelerate progress in raising human capital outcomes.

For more information on the Human Capital Project please visit www.worldbank.org/humancapitalproject



#investinPeople